

# The Premier Series


With the highest quality materials and finest attention to detail, our wide selection of Premier Series doors offers distinctive touches and superb craftsmanship.

- Full overlay doors
- Soft close hinges & slides
- 5/8" solid wood dovetail drawers
- High grade finish

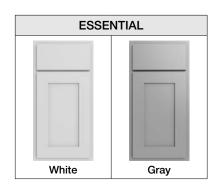




- 1 Solid wood door frames either doweled and glued or mortise and tenon, depending on the door
- **2** 6-way adjustable concealed hinge
- 3 5/8" solid birch dovetail drawer with under mount soft close sides
- 4 Inside drawer height is 2-1/2"



- 5 3/4" x 1-1/2" solid wood face frame
- **6** Back panel is 5 piece picture frame 3/4" thick
- 7 1/2" select birch veneered plywood side panels dovetailed into face frame
- **8** 3/4" x 4-1/2" solid wood toe kick finished to match
- **9** I-Beam construction Wood beam is riveted into the box frame for additional support



# The Essential Series

Transform any space with our stunning partial overlay cabinets that satisfy both traditional and modern design palettes. This versatile look fits any lifestyle, at an attractive price point.

- Solid wood drawers
- Soft close door hinges
- Particle board cabinet box with plywood back
- High grade finish

# Series Comparison: Premier vs. Essential

	Premier Series (Shaker, Brooklyn, Oslo)	Essential Series									
Cabinet Box	1/2", 7-Ply, Plywood	1/2" Particle Board with Plywood Back									
Drawer Box	5/8" Solid Wood, Dovetailed	5/8" Solid Wood, Dovetailed									
Drawer Slides	Undermount, Full Extension, Metal, Soft Close with Ball Bearings	Undermount (not soft close)									
Wood Species	Birch (Brooklyn, Shaker, Oslo White); White Oak (Oslo Oak)	MDF Door and Drawers									
Door Hinge	6 Way Adjustable, Soft Close	Soft Close									
Shelves	Adjustable, 3/4" Plywood	Adjustable, 3/4" Particleboard									
Base Corner Reinforcement	3" Plywood Blocks or Stretchers	3" Plywood Blocks or Stretchers									
Face Frame	1-1/2" Rails and Stiles, Solid Wood	Rubber Wood with Interlocking joints									
Door / Drawer Head	Full Overlay Door Shaker: 5-Piece with Solid Center Panel; 2-3/4" or 3-1/2" Stiles and Rails Brooklyn: 5- Piece with Solid Center Panel; 3" Stiles and Rails	Partial Overlay MDF; 5-Piece HDF Door Rails and Stiles with MDF center panel; 2-3/4" Stiles and Rails									
Approvals	KCMA certified, CARB II, TSCA VI, and E1 certified	KCMA certified, CARB II, TSCA VI, and E1 certified									
Assembly	Glue and Staples, No Cams or Brackets	Glue and Staples, No Cams or Brackets									
Interior Finish Natural Natural											
Fini	Finish panels are not necessary. All cabinets are constructed with finished exteriors to match the doors.										

# **Undermount Sink**



Rectangle White Porcelain Bowl Dimensions: 18-1/2" L x 11-1/8" W x 5-1/2 D HAH8910WH

#### Features:

- Mounting hardware included
- Drain assembly not included
- Overall Dimensions: 20-7/8" L x 13-3/8" W x 6-7/8" D
- Rear drain location increases available space under sink
- Equipped with overflow
- UPC Certified
- Limited Lifetime Warranty

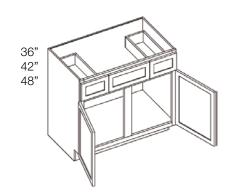
2

# How To Create Your Custom Vanity

1. Choose your door style and color, note your two-letter color code.



- 2. Choose your products from the options on the following pages.
  - Each item priced as shown.
  - \* Shaker Designer White (SW) cabinet boxes require "-5PC" at the end of each sku where noted.
  - Base Cabinets are 21" deep and 34.5" high standard. Custom depths are available with an upcharge.
  - Pantry Cabinets are 24" deep standard. Custom depths are available with an upcharge.
  - Wall Towers are 15" deep.
  - Touch-up kits are available.



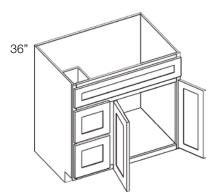
Vanity Sink Base

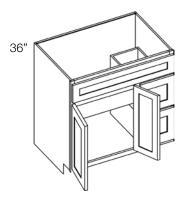
SINK BASE	SW *	SK	SS	SE	SM	BW	BG	BS	BF	ВМ	OW	00	EW	EG
<b>KC -VSB36</b> 36" W x 34.5" H	\$836.23	\$832.50	\$808	3.02	\$793.72	\$82	7.59	\$89	1.23	\$859.42	\$808.02	\$945.10	\$59	4.84
<b>KC -VSB42</b> 42" W x 34.5" H	\$912.69	\$913.40	\$886	5.29	\$870.45	\$90	7.96	\$978	8.43	\$943.21	\$886.29	\$1,038.08	\$650	0.23
<b>KC -VSB48</b> 48" W x 34.5" H	\$1,005.20	\$1,011.26	\$980	0.98	\$963.28	\$1,00	)5.22	\$1,08	33.96	\$1,044.59	\$980.98	\$1,150.57	\$71	7.26

Standard depth is 21". Custom depths, as shallow as 18", are available for an additional \$145.00.

<sup>\*</sup> Shaker Designer White requires "-5PC" at the end of each SKU.







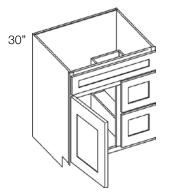
Sink Base with Left Drawers

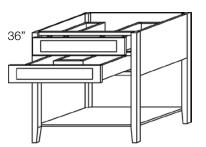
Sink Base with Right Drawers

BASE W/ DRAWERS	SW *	SK	SS SE	SM	BW	BG	BS	BF	ВМ	OW	00	EW	EG
KCVSBDL36 36" W x 34.5" H (Left Drawers)	\$927.15	\$925.83	\$899.19	\$891.34	\$920.49	\$920.49	\$989	9.75	\$955.14	\$899.19	\$1,057.68	N/	Ά
KCVSBDR36 36" W x 34.5" H (Right Drawers)	\$927.15	\$925.83	\$899.19	\$891.34	\$920.49	\$920.49	\$989	9.75	\$955.14	\$899.19	\$1,057.68	N/	Ά

Standard depth is 21". Custom depths, as shallow as 18", are available for an additional \$145.00.

<sup>\*</sup> Shaker Designer White requires "-5PC" at the end of each SKU.





Sink Base with Left or Right Drawers

Sink Base with Open Shelf

BASE W/ DRAWERS	SW *	SK	SS	SE	SM	BW	BG	BS	BF	ВМ	ow	00	EW	EG
KCVSBDL30 30" W x 34.5" H (Left Drawers)	\$808.29	\$800.08	\$77	7.53	\$770.88	\$79	5.55	\$854	4.17	\$824.86	\$777.53	\$903.80	N	/A
KCVSBDR30 30" W x 34.5" H (Right Drawers)	\$808.29	\$800.08	\$77	7.53	\$770.88	\$79	5.55	\$854	4.17	\$824.86	\$777.53	\$903.80	N	/A

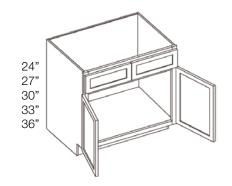
Standard depth is 21". Custom depths, as shallow as 18", are available for an additional \$145.00.

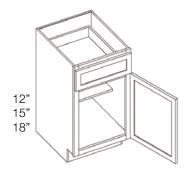
<sup>\*</sup> Shaker Designer White requires "-5PC" at the end of each SKU.

OPEN SHELF BASE	SW	SK	SS	SE	SM	BW	BG	BS	BF	ВМ	OW	00	EW	EG
<b>KC -VSBOS36</b> 36" W x 34.5" H	\$1,208.01	\$1,257.58	\$1,22	22.19	\$1,211.74	\$1,25	50.51	\$1,34	42.52	\$1,296.52	\$1,222.19	\$1,420.39	N	/A

Standard depth is 21". Custom depths not available.









**Double Door Vanity** 

Single Door Vanity Vanity Drawer Base

DOUBLE DOOR	SW *	SK	SS	SE	SM	BW	BG	BS	BF	ВМ	OW	00	EW	EG
<b>KC -V24-2</b> 24" W x 34.5" H	\$468.21	\$462.23	\$449	).77	\$446.09	\$459.73	\$459.73	\$492.13	\$492.13	\$475.93	\$449.77	\$519.55	\$341	1.26
<b>KC -V27</b> 27" W x 34.5" H	\$528.78	\$526.31	\$511	.77	\$507.48	\$52	3.40	\$56 <sup>-</sup>	1.21	\$542.30	\$511.77	\$593.20	\$385	5.14
<b>KC -V30</b> 30" W x 34.5" H	\$548.30	\$542.33	\$527	'.27	\$522.83	\$539.31	\$539.31	\$578.48	\$578.48	\$558.90	\$527.27	\$611.61	\$396	6.11
<b>KC -V33</b> 33" W x 34.5" H	\$591.86	\$588.00	\$571	.46	\$566.58	\$58	4.70	\$627	7.69	\$606.18	\$571.46	\$664.07	\$427	7.37
<b>KC -V36</b> 36" W x 34.5" H	\$621.69	\$619.23	\$601	.68	\$596.50	\$61	5.72	\$66	1.37	\$638.56	\$601.68	\$699.99	\$452	2.47

Standard depth is 21". Custom depths, as shallow as 12", are available for an additional \$145.00.

<sup>\*</sup> Shaker Designer White requires "-5PC" at the end of each SKU.

SINGLE DOOR	SW *	SK	SS S	SE	SM	BW	BG	BS	BF	ВМ	OW	00	EW	EG
<b>KC -VB12</b> 12" W x 34.5" H	\$441.69	\$447.82	\$	6432	.29	\$44	5.43	\$470	6.58	\$461.00	\$432.29	\$502.95	N	/A
<b>KC -VB15</b> 15" W x 34.5" H	\$472.74	\$605.67	\$467.6	61	\$463.76	\$478.04		\$51	1.98	\$495.02	\$467.61	\$540.72	\$350	3.88
<b>KC -VB18</b> 18" W x 34.5" H	\$502.25	\$511.90	\$497.8	83	\$493.68	\$509.09		\$54	5.66	\$527.37	\$497.83	\$576.61	\$37	5.25

Standard depth is 21". Custom depths, as shallow as 18", are available for an additional \$130.00.

Single Door Vanities have a Left or Right door hinge option. Please add a "-L" or "-R" at the end of the sku to note which ordered.

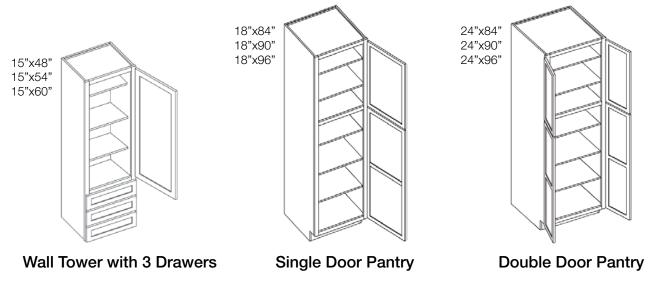
<sup>\*</sup> Shaker Designer White requires "-5PC" at the end of each SKU.

DRAWER BASE	SW *	SK	SS	SE	SM	BW	BG	BS	BF	ВМ	OW	00	EW	EG
<b>KC -VDB12</b> 12" W x 34.5" H	\$707.61	\$693.53	\$674	4.44	\$668.80	\$689.70	\$689.70	\$739.35	\$739.35	\$714.54	\$674.44	\$781.35	\$50	8.15
<b>KC -VDB15</b> 15" W x 34.5" H	\$753.03	\$741.59	\$720	0.94	\$714.85	\$737.45	\$737.45	\$79	1.16	\$764.32	\$720.94	\$836.59	\$54	1.06
<b>KC -VDB18</b> 18" W x 34.5" H	\$799.20	\$790.46	\$768	3.22	\$761.66	\$786.01	\$786.01	\$843.82	\$843.82	\$814.93	\$768.22	\$892.74	\$57	4.53
<b>KC -VDB21</b> 21" W x 34.5" H			N/A	/A				N/A			N	/A	\$63	5.71
<b>KC -VDB24</b> 24" W x 34.5" H	\$903.67	\$900.99	\$87	5.16	\$867.54	\$89	5.84	\$96	2.99	\$929.41	\$875.16	\$1,028.84	\$69	2.23

Standard depth is 21". Custom depths, as shallow as 18", are available for an additional \$160.00.

<sup>\*</sup> Shaker Designer White requires "-5PC" at the end of each SKU.





WALL TOWER	SW *	SK	SS	SE	SM	BW	BG	BS	BF	ВМ	ow	00	EW	EG
<b>KC -DWR1548</b> 15" W x 48" H	\$854.46	\$848.92	\$824	1.79	\$817.67	\$844	4.11	\$906	6.87	\$875.48	\$824.79	\$959.95	N	/A
<b>KC -DWR1554</b> 15" W x 54" H	\$893.09	\$889.78	\$864	1.32	\$856.81	\$884	4.68	\$950	0.90	\$917.79	\$864.32	\$1,015.84	N	/A
KCDWR1560 15" W x 60" H	\$955.14	\$955.47	\$927	7.88	\$919.74	\$949.96 \$1		\$1,03	30.76	\$985.85	\$927.88	\$1,092.06	N	/A

Standard depth is 15". Custom depths not available.

Wall Towers have a Left or Right door hinge option. Please add a "-L" or "-R" at the end of the sku to note which ordered.

<sup>\*</sup> Shaker Designer White requires "-5PC" at the end of each SKU.

SINGLE DOOR PANTRY	SW	SK	SS	SE	SM	BW	BG	BS	BF	ВМ	OW	00	EW	EG
KCP1884 18" W x 84" H (Includes 4 sheves)	\$1,104.01	\$1,151.55	\$1,11	7.59	\$1,097.75	\$1,14	14.78	\$1,23	33.08	\$1,188.93	\$1,117.59	\$1,307.78	\$821	1.85
KCP1890 18" W x 90" H (Includes 4 sheves)	\$1,182.78	\$1,234.08	\$1,19	7.44	\$1,176.03	\$1,22	26.75	\$1,32	22.01	\$1,274.39	\$1,197.44	\$1,402.62	\$878	3.36
KCP1896 18" W x 96" H (Includes 5 sheves)	\$1,226.80	\$1,280.20	\$1,24	2.06	\$1,219.78	\$1,27	'2.56	\$1,21	9.78	\$1,322.14	\$1,242.06	\$1,455.62	\$909	9.93

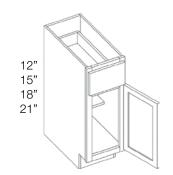
Standard depth is 24". Custom depths, as shallow as 12", are available for an additional \$115.00.

Single Door Pantries have a Left or Right door hinge option. Please add a "-L" or "-R" at the end of the sku to note which ordered.

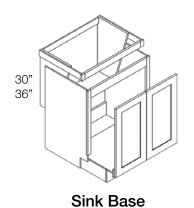
DOUBLE DOOR PANTRY	SW	SK	SS	SE	SM	BW	BG	BS	BF	ВМ	ow	00	EW	EG
KCP2484 24" W x 84" H (Includes 4 sheves)	\$1,341.84	\$1,400.73	\$1,35	8.68	\$1,334.11	\$1,39	92.32	\$1,50	)1.64	\$1,446.98	\$1,358.68	\$1,594.14	N/	Ά
KCP2490 24" W x 90" H (Includes 4 sheves)	\$1,382.79	\$1,443.59	\$1,40	0.15	\$1,374.77	\$1,43	34.90	\$1,54	17.86	\$1,491.40	\$1,400.15	\$1,643.44	N/	Ά
KCP2496 24" W x 96" H (Includes 5 sheves)	\$1,479.31	\$1,544.71	\$1,49	7.99	\$1,470.69	\$1,53	35.36	\$1,65	56.86	\$1,596.11	\$1,497.99	\$1,759.67	N/	′A

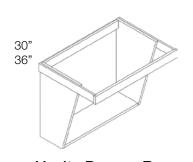
Standard depth is 24". Custom depths, as shallow as 12", are available for an additional \$115.00.

#### **ADA Compatible Base Cabinets**









Single Door Base

Drawer/Vanity Base

Vanity Drawer Base

SINGLE DOOR BASE †	SW *	EW
<b>KC -B12-RH</b> 12" W x 32.5" H	\$467.44	\$350.05
<b>KC -B15-RH</b> 15" W x 32.5" H	\$501.51	\$374.71
<b>KC -B18-RH</b> 18" W x 32.5" H	\$533.31	\$397.76
<b>KC -B21-RH</b> 21" W x 32.5" H	\$568.89	\$423.54

DRAWER/VANITY BASE	SW *	EW
<b>KC -DB12-3-RH</b> 12" W x 32.5" H	\$718.19	\$515.82
<b>KC -DB15-3-RH</b> 15" W x 32.5" H	\$778.01	\$559.16
KCVDB12-RH 12" W x 32.5" H	\$708.36	\$508.72
KCVDB15-RH 15" W x 32.5" H	\$753.78	\$541.63

<sup>\*</sup> Shaker Designer White requires "-5PC" at the end of each SKU.

<sup>&</sup>lt;sup>†</sup> The Single Door Base has a Left or Right door hinge option. Please add a "-L" or "-R" at the end of the sku to note which ordered. For Shaker Designer White, add a "-L" or "-R" after "-5PC"

SINK BASE	SW	EW	
<b>KCSB30-ACC</b> 30" W x 32.5" H	\$642.87	\$610.82	
<b>KCSB36-ACC</b> 36" W x 32.5" H	\$652.87	\$625.91	

The sink base has	a removeable,	non-operating	door front.
-------------------	---------------	---------------	-------------

VANITY DRAWER BASE	SW	EW		
<b>KC -V30-ACC</b> 30" W x 32.5" H	\$257.96	\$218.95		
<b>KC -V36-ACC</b> 36" W × 32.5" H	\$280.68	\$238.14		



# ADA Compatible

To comply with the Americans with Disability Act (ADA) guidelines, our ADA cabinets are specifically engineered with a height of 32.5".

Our ADA cabinets make it easy to design a beautiful space to support everyone who lives in your home.




#### **Vanity Drawers**

DRAWERS		SW	SK	SS	SE	SM	BW	BG	BS	BF	ВМ	OW	00	EW	EG
<b>KC -KD2</b> <sup>4</sup> 23.5" W x 4.75'	1.55	6259.23	\$269.01	\$	\$262.0	03	\$267	7.62	\$288	3.06	\$279.91	\$262.03	\$303.56	N/	/A
<b>KC -KD36</b> 29.5" to 36" W x 4.	Ψ.	325.52	\$338.44	\$329.	.21	\$326.48	\$336	6.59	\$360	0.60	\$348.60	\$329.21	\$380.91	N/	Ά

Standard depth is 21". Upcharge for custom depth – Please see Sales Associate for pricing.



# Shoe















Aerosol

Toe Kick

10

Filler Bunfoot 2 Transitional

Large Crown Shaker Crown

Touch Up Kit Spray Can

ACCESSORIES	SW	SK	SS	SE	SM	BW	BG	BS	BF	ВМ	OW	00	EW	EG
KCTKS8 96" W x 4.5" H x 0.25" D Toe Kick	\$23.46	\$24.59		\$23.79		\$24.44	\$24.44	\$26.50	\$26.50	\$25.47	\$23.79	\$28.25	\$23.	59
KCSHOE 96" W x 0.6875" H x 0.6875" D Shoe Molding	\$28.02	\$29.36		\$28.40		\$29	9.15	\$31	.62	\$30.39	\$28.40	\$33.73	\$27.	96
KCSCRIBE 96" W x 0.625" H x 0.25" D Scribe Molding	\$29.54	\$30.93		\$29.92		\$30	).72	\$33	3.35	\$32.03	\$29.92	\$35.56	\$29.	61
<b>KC -F396</b> 3" W x 96" H x 0.75" D Filler	\$72.67	\$76.14		\$73.67		\$75.65	\$75.65	\$82.07	\$82.07	\$78.85	\$73.67	\$87.50	\$73.	49
<b>KC -F696</b> 6" W x 96" H x 0.75" D Filler	\$145.36	\$152.29		\$147.34	ļ	\$15	1.28	\$16	4.13	\$157.72	\$147.34	\$175.02	\$147	.55
KCTBUNFOOT 3" W x 4.5" H x 3" D Bunfoot	\$108.25	\$113.40		\$109.72	2	\$11.	2.68	\$12	2.26	\$117.47	N,	/A	\$109	.70
KCTBUNFOOT2 3.5" W x 4.5" H x 3.5" D Bunfoot 2	\$108.25	\$113.40		\$109.72	2	\$11	2.68	\$12	2.26	\$117.47	\$109.72	\$130.35	\$109	.70
KCCOM8 96" W x 3.25" H x 2.75" D Cove Crown Molding	\$193.05	\$202.24		\$195.67	•	\$20	0.43	\$21	8.00	\$209.48	\$195.67	\$232.45	\$154	.11
KCBCM8 96" W x 3.25" H x 2.625" D Large Crown Molding			N/A			\$19	3.05	\$20	9.45	\$201.26	N	/A	\$188	.13
KCSCM8 96" W x 3.125" H x 2 D Shaker Crown Molding	\$90.85	\$95.17		\$92.08		\$94	1.55	N,	/A	\$98.57	\$92.08	\$109.39	\$92.	13

TOUCH UPS	SW	SK	SS	SE	SW	BW	BG	BS	BF	ВМ	ow	00	EW	EG
KCSPRAYCAN Aerosol Spray Can			\$54.0	08		\$54	1.08		\$54.08		\$54	1.08	\$54	1.08
KCTUKIT Touch Up Kit			\$41.2	20		\$41.20	\$41.20	\$41.20	\$41	.20	\$41	.20	\$41	.20



# Accessorize With Quick SHIP Hardware





Ascendra 1-1/4" Knob Polished Chrome TOTK702PC

Ascendra 1-1/4" Knob Brushed Satin Nickel TOTK702BSN



Ascendra 1-1/4" Knob Honey Bronze TOTK702HB



Ascendra 1-1/4" Knob Black TOTK702BLK



Ascendra 5-11/16" Pull Honey Bronze TOTK704HB



Ascendra 5-11/16" Pull Black TOTK704BLK



Kinney 1-1/4" Knob Polished Chrome TOTK901PC



Kinney 1-1/4" Knob Brushed Satin Nickel TOTK901BSN





Kinney 4-3/16" Pull Polished Chrome TOTK941PC

Ascendra 5-11/16" Pull Polished Chrome

TOTK704PC

Ascendra 5-11/16" Pull Brushed Satin Nickel

TOTK704BSN



Kinney 5-1/16" Pull Polished Chrome TOTK942PC



Kinney 4-3/16" Pull Brushed Satin Nickel TOTK941BSN



Kinney 5-1/16" Pull Brushed Satin Nickel TOTK942BSN



Kinney 1-1/4" Knob Honey Bronze TOTK901HB



Kinney 1-1/4" Knob Flat Black TOTK901BLK



Kinney 4-3/16" Pull Honey Bronze TOTK941HB



Kinney 5-1/16" Pull Honey Bronze TOTK942HB



Kinney 4-3/16" Pull Flat Black TOTK941BLK



Kinney 5-1/16" Pull Flat Black TOTK942BLK



## Tipout Tray for Sink Front

- Convert false front drawers into useful hidden storage space
- Sold as individual tray
- Available in White polymer and Stainless Steel varieties
- Chrome Hinges sold separately HATIPOUT-HINGE (\$9.26 per set)



Part Number (White)	Price	Size
HATO11S-REPL	\$5.00	11-11/16" W x 1-9/16" D
HATO11-REPL	\$8.00	11-11/16" W x 2" D
HATO14S-REPL	\$6.18	14-13/16" W x 1-9/16" D
HATO14-REPL	\$9.08	14-13/16" W x 2" D

Part Number (Stainless Steel)	Price	Size
HATOSS11S-REPL	\$20.68	11-11/16" W x 1-9/16" D
HATOSS11-REPL	\$21.48	11-11/16" W x 2" D
HATOSS14S-REPL	\$22.24	14-13/16" W x 1-9/16" D
HATOSS14-REPL	\$22.88	14-13/16" W x 2" D



#### Powered Pullout for Door/Drawer Base Cabinet

- Built-in power outlets with side-by-side outlet arrangement allows oversize plugs to be used simultaneously
- Unit plugs into standard wall outlet in back of cabinet or adjacent cabinet
- Power automatically shuts off when pullout is closed
- Built-in cord management system keeps the unit cord secure while in motion
- Built on patented "No Wiggle" platform that eliminates excessive movement
- Designed to fit door/drawer base cabinet in frameless or face frame

Part Number	Size	Price	Compatible with
HAPVBPOD8-SC	8" W x 19-7/8" H x 19" D	\$533.58	VB12
HAPVBPOD11-SC	11" W x 19-7/8" H x 19" D	\$594.28	VB15



#### Powered Vanity Drawer

- Easy plug and play installation
- 8 ft power cord with NEMA 5-15 right angle plug
- Automatic power shutoff when drawer is closed
- Removable caddy tray and two Stainless steel canister storage bins
- Uses concealed synchronized undermount slides with 6 way adjustable clips

Part Number	Size	Price	Compatible with
HAPVGD15-SC	15" W x 9" H x 20" D	\$501.96	VDB18 (due to the height, this will only fit in the middle or bottom drawer)



## Adjustable SLIMLINE™ Vanity Drop-In Drawer Insert

- 5" of adjustable width for a perfect fit in any drawer
- Dividers are 3/8" thick
- Trimmable depth of 2-3/4"

Part Number	Size	Price	Compatible with
HAVO12A	12" W x 2-3/8" H x 16-1/2" D	\$59.72	VB12, VB15, VDB12, VDB15
HAVO18A	18" W x 2-3/8" H x 16-1/2" D	\$80.12	VB18, VDB18, VDB21



## 35 Quart Trashcan Rollout for Hinged Doors

- Ships preassembled and quickly mounts to cabinet floor using four screws
- Designed for cabinets with 12" minimum opening width
- Features 300 series 100 lb. full extension soft-closing concealed undermount slides and 4-way adjustable slide clips
- UV coated edge banded birch plywood construction
- Includes one can

Part Number	Size	Price	Compatible with
HACAN-WBMS35VWH (White)	9-1/8" W x 19-13/16" H x 18-7/16" D	\$247.96	VB15
HACAN-WBMS35VG (Gray)			
HACAN-WBMS35VB (Black)			



#### High Back Rollout for Vanity Depth

- White birch dovetail boxes with UV coating built in
- Features 300 series concealed undermount soft-close slides
- 100 lb. weight capacity
- Ships preassembled and easily installs with four screws
- High-back drawers have an 8" high back and 3" high front
- Use multiple rollouts for wide cabinets

Part Number	Size	Price	Compatible with
HAROVHB12-WB	10-1/16" W x 9" H x 18-7/16" D	\$241.00	VB12
HAROVHB15-WB	13-1/16" W x 9" H x -7/16" D	\$245.56	VB15
HAROVHB18-WB	16-1/16" W x 9" H x -7/16" D	\$250.48	VB18



## Pullout Cleaning Supply Caddy

- Mounts easily under your sink, left- or right-handed
- Quickly mounts to cabinet floor using four screws
- Plastic liner tray catches drips
- Full extension ball bearing slides
- Heavy duty wire construction with 25 lb. capacity
- Simply pick it up and take it with you
- Ergonomic plastic handle

Part Number	Size	Price	Compatible with
HASCPO2-R	11-5/8" W x 15-15/16" H x 19-11/16" D	\$113.24	VB15



Brooklyn Midnight Navy



Shaker White Chadwick Faucets - Ascendra Pulls - Brixton Knobs



Brooklyn Slate Gray



Brooklyn Fawn




Shaker Moss



Shaker Kodiak Brown



Oslo White



Shaker Espresso

14 15

# Vanity Cabinet Care

Kitchen Cabinet Distributors wants your cabinets to remain beautiful for years to come, so we've put together some basic maintenance tips to help you care for your new cabinets.

#### Cabinet Care Tips

- Wipe your cabinets with a clean, soft, lint-free cloth.
- Use warm water or a mild dishwashing liquid mixed with warm water.
- Ensure spills and splatters are wiped immediately to avoid staining. Prolonged exposure can create discoloration or damage to the
- Always dry surfaces thoroughly once you are done cleaning.
- Wash and polish your cabinets once or twice a year using a coat of high quality, oil-based furniture polish. An emulsion-type clear polish is recommended. Do not use wax-based products as this causes buildup on the cabinet surface.
- Avoid exposure to high heat sources. To avoid damage, we recommend removing cabinet doors and drawers near self-cleaning ovens during cleaning cycles.
- For glass door fronts, use ammonia-free sprays and spray directly on cleaning cloth to avoid spraying cabinet.

#### What to Avoid

- Don't use harsh detergents, strong soaps, abrasive cleaning products, scouring powder/pads or other harsh abrasives.
- Don't not use spray polishes containing silicone or petroleum solvents.
- Don't use products that contain ammonia.
- Don't use bleach or products containing bleach.
- Don't use a dishcloth or sponge to clean or dry cabinets. They may contain grease or particles that damage the finish.
- Don't mount or place heat-producing appliances beneath cabinets due to excess heat and moisture exposure. If you notice moisture buildup, wipe dry immediately
- Don't use brass and silver polishes on hardware as they contain harsh chemicals that can damage the cabinet finish.

# Vanity Cabinet Warranty & Compliancy

Kitchen Cabinet Distributors warrants that all of its products will be free from defects in workmanship and material for a period of five years from the date of shipment from our facility. This limited warranty applies only to the use of our products in normal residential use. Defects are defined as any imperfection that may prohibit the use of the cabinet in normal residential applications or which otherwise do not measure up to our quality standards. This warranty applies to the original owner and cannot be transferred to subsequent owners. Defects or damage caused by improper assembly or disassembly, intentional damage, misuse, product modifications, exposure to the elements, accident, or negligence on the part of persons other than Kitchen Cabinet Distributors is not covered by this limited warranty.

Kitchen Cabinet Distributors factories are ISO-14001 compliant, KCMA Certified, and meet the TSCA or CARB II emissions standards.

These vanities are CARB2 Compliant. What does this mean to you? That the California Air Resources Board has ensured these products meet strict environmental standards that have been certified by independent third party companies for low VOCs. This protects you from airborne toxic contaminates such as formaldehyde emissions. This allows Mosaic to proudly offer you products that are safe for your family.



Alexandria, VA | Chantilly, VA | Fairfax, VA | Richmond, VA | Virginia Beach, VA North Bethesda, MD\* | Owings Mills, MD\* | Greensboro, NC | Raleigh, NC

www.mosaictileco.com















